

(3s.) **v. 34** 2 (2016): **53–62**. ISSN-00378712 in press

Smarandache Curves In Terms of Sabban Frame of Fixed Pole Curve

Süleyman Şenyurt and Abdussamet Çalişkan

ABSTRACT: In this paper, we study the special Smarandache curve in terms of Sabban frame of Fixed Pole curve and we give some characterization of Smarandache curves. Besides, we illustrate examples of our results.

Key Words: Smarandache Curves, Sabban Frame, Geodesic Curvature, Fixed Pole Curve

Contents

L	Introduction	53
2	Preliminaries	54
3	Smarandache Curves According to	
	Sabban Frame of Fixed Pole Curve	55
	3.1 CT_C -Smarandache Curves	55
	3.2 $T_C(C \wedge T_C)$ -Smarandache Curves	57
	3.3 $CT_C(C \wedge T_C)$ -Smarandache Curves	58
	3.4 Example	60

1. Introduction

A regular curve in Minkowski space-time, whose position vector is composed by Frenet frame vectors on another regular curve, is called a Smarandache curve [12]. Special Smarandache curves have been studied by some authors . Ahmad T.Ali studied some special Smarandache curves in the Euclidean space.He studied Frenet-Serret invariants of a special case [1]. M. Çetin , Y. Tunçer and K. Karacan investigated special smarandache curves according to Bishop frame in Euclidean 3-Space and they gave some differential goematric properties of Smarandache curves [5]. Şenyurt and Çalışkan investigated special Smarandache curves in terms of Sabban frame of spherical indicatrix curves and they gave some characterization of Smarandache curves, [3].Also, in their other work, when the unit Darboux vector of the partner curve of Mannheim curve were taken as the position vectors, the curvature and the torsion of Smarandache curve were calculated. These values were expressed depending upon the Mannheim curve, [4]. They defined NC-Smarandache curve, then they calculated the curvature and torsion of NB and TNB- Smarandache curves together with NC-Smarandache curve, [10]. Ö.

Typeset by $\mathcal{B}^{\mathcal{S}}_{\mathcal{M}}$ style. © Soc. Paran. de Mat.

²⁰⁰⁰ Mathematics Subject Classification: 53A04.

Bektaş and S. Yüce studied some special smarandache curves according to Darboux Frame in E^3 [2]. M. Turgut and S. Yılmaz studied a special case of such curves and called it smarandache TB_2 curves in the space E_1^4 [12]. K. Taşköprü, M. Tosun studied special Smarandache curves according to Sabban frame on S^2 [11].

In this paper, the special smarandache curves such as $CT_C, T_C(C \wedge T_C), CT_C(C \wedge T_C)$ created by Sabban frame, $\{C, T_C, C \wedge T_C\}$, that belongs to fixed pole of a α curve are defined. Besides, we have found some results.

2. Preliminaries

The Euclidean 3-space E^3 be inner product given by

$$\langle , \rangle = x_1^2 + x_2^3 + x_3^2$$

where $(x_1, x_2, x_3) \in E^3$. Let $\alpha : I \to E^3$ be a unit speed curve denote by $\{T, N, B\}$ the moving Frenet frame. For an arbitrary curve $\alpha \in E^3$, with first and second curvature, κ and τ respectively, the Frenet formulae is given by [6]

$$\begin{cases} T' = \kappa N\\ N' = -\kappa T + \tau B\\ B' = -\tau N. \end{cases}$$
(2.1)

Accordingly, the spherical indicatrix curves of Frenet vectors are (T), (N) and (B) respectively. These equations of curves are given by [7], [9]

$$\begin{cases} \alpha_T(s) = T(s) \\ \alpha_N(s) = N(s) \\ \alpha_B(s) = B(s) \end{cases}$$
(2.2)

Let $\gamma: I \to S^2$ be a unit speed spherical curve. We denote s as the arc-length parameter of γ . Let us denote by

$$\begin{cases} \gamma(s) = \gamma(s) \\ t(s) = \gamma'(s) \\ d(s) = \gamma(s) \wedge t(s). \end{cases}$$
(2.3)

We call t(s) a unit tangent vector of $\gamma.~\{\gamma,t,d\}$ frame is called the Sabban frame of γ on S^2 . Then we have the following spherical Frenet formulae of γ :

$$\begin{cases} \gamma' = t \\ t' = -\gamma + \kappa_g d \\ d' = -\kappa_g t \end{cases}$$
(2.4)

where is called the geodesic curvature of κ_q on S^2 and

$$\kappa_g = \langle t', d \rangle, \quad [8]. \tag{2.5}$$

3. Smarandache Curves According to Sabban Frame of Fixed Pole Curve

In this section, we investigate Smarandache curves according to the Sabban frame of fixed pole curve (C). Let $\alpha_C(s) = C(s)$ be a unit speed regular spherical curves on S^2 . We denote s_C as the arc-lenght parameter of fixed pole curve (C)

$$\alpha_C(s) = C(s) \tag{3.1}$$

Differentiating (3.1), we have

$$\frac{d\alpha_C}{ds_C}\frac{ds_C}{ds} = C'(s)$$

and

$$T_C \frac{ds_C}{ds} = \varphi' \cos \varphi T - \varphi' \sin \varphi B \tag{3.2}$$

From the equation (3.2)

$$T_C = \cos \varphi T - \sin \varphi B$$

and

$$C \wedge T_C = N$$

From the equation (2.3)

$$\begin{cases} C(s) = C(s) \\ T_C(s) = \cos \varphi T - \sin \varphi B \\ (C \wedge T_C)(s) = N(s) \end{cases}$$

is called the Sabban frame of fixed pole curve (C) .From the equation (2.5)

$$\kappa_g = \langle T'_C, C \wedge T_C \rangle \Longrightarrow \kappa_g = \frac{\|W\|}{\varphi'}$$

Then from the equation (2.4) we have the following spherical Frenet formulae of (C):

$$\begin{cases} C' = T_C \\ T_C' = -C + \frac{\|W\|}{\varphi'} (C \wedge T_C) \\ (C \wedge T_C)' = -\frac{\|W\|}{\varphi'} T_C \end{cases}$$
(3.3)

3.1. CT_C -Smarandache Curves

Definition 3.1. Let S^2 be a unit sphere in E^3 and suppose that the unit speed regular curve $\alpha_C(s) = C(s)$ lying fully on S^2 . In this case, CT_C - Smarandache curve can be defined by

$$\psi(s^*) = \frac{1}{\sqrt{2}}(C + T_C). \tag{3.4}$$

Now we can compute Sabban invariants of ${\cal CT}_C$ - Smar andache curves. Differentiating $({\bf 3.4})$, we have

$$T_{\psi}\frac{ds^*}{ds} = \frac{1}{\sqrt{2}} \big((\cos\varphi - \sin\varphi)T + \frac{\|W\|}{\varphi'}N - (\cos\varphi + \sin\varphi)B \big),$$

where

$$\frac{ds^*}{ds} = \sqrt{\frac{2 + \left(\frac{\|W\|}{\varphi'}\right)^2}{2}}.$$
(3.5)

Thus, the tangent vector of curve ψ is to be

$$T_{\psi} = \frac{1}{\sqrt{2 + \left(\frac{\|W\|}{\varphi'}\right)^2}} \left((\cos\varphi - \sin\varphi)T + \frac{\|W\|}{\varphi'}N - (\cos\varphi + \sin\varphi)B \right).$$
(3.6)

Differentiating (3.6), we get

$$T'_{\psi} \frac{ds^*}{ds} = \frac{1}{\left(2 + \left(\frac{\|W\|}{\varphi'}\right)^2\right)^{\frac{3}{2}}} (\lambda_1 T + \lambda_2 N + \lambda_3 B)$$
(3.7)

where

$$\begin{split} \lambda_1 &= -2\varphi'(\sin\varphi + \cos\varphi) - \kappa \left(2\frac{||W||}{\varphi'} + \left(\frac{||W||}{\varphi'}\right)^3\right) - \frac{||W||}{\varphi'}^2(\sin\varphi + \cos\varphi) - \\ \frac{||W||}{\varphi'} \left(\frac{||W||}{\varphi'}\right)'(\cos\varphi - \sin\varphi) \\ \lambda_2 &= \left(2 + \left(\frac{||W||}{\varphi'}\right)^2\right) \left(\kappa(\cos\varphi - \sin\varphi) + \tau(\cos\varphi + \sin\varphi)\right) + 2\left(\frac{||W||}{\varphi'}\right)' \\ \lambda_3 &= \tau \frac{||W||}{\varphi'} \left(2 + \left(\frac{||W||}{\varphi'}\right)^2\right) - 2\varphi'(\cos\varphi - \sin\varphi) - \frac{||W||}{\varphi'}^2(\cos\varphi - \sin\varphi) + \\ \frac{||W||}{\varphi'} \left(\frac{||W||}{\varphi'}\right)'(\cos\varphi + \sin\varphi). \end{split}$$

Substituting the equation (3.5) into equation (3.7), we reach

$$T'_{\psi} = \frac{\sqrt{2}}{\left(2 + \left(\frac{\|W\|}{\varphi'}\right)^2\right)^2} (\lambda_1 T + \lambda_2 N + \lambda_3 B).$$
(3.8)

Considering the equations (3.4) and (3.6), it easily seen that

$$(C \wedge T_C)_{\psi} = \frac{1}{\sqrt{4 + 2\left(\frac{\|W\|}{\varphi'}\right)^2}} \left(-\frac{\|W\|}{\varphi'} (\cos\varphi - \sin\varphi)T + (3.9) + 2N + \left(\frac{\|W\|}{\varphi'} (\cos\varphi + \sin\varphi)\right)B \right)$$

56

Smarandache Curves In Terms of Sabban Frame of Fixed Pole Curve 57

From the equation (3.8) and (3.9) , the geodesic curvature of $\psi(s^*)$ is

$$\kappa_g^{\psi} = \langle T'_{\psi}, (C \wedge T_C)_{\psi} \rangle$$
$$= \frac{1}{\left(2 + \left(\frac{\|W\|}{\varphi'}\right)^2\right)^{\frac{3}{2}}} \left(-\frac{\|W\|}{\varphi'} (\cos\varphi - \sin\varphi)\lambda_1 + 2\lambda_2 + \frac{\|W\|}{\varphi'} (\cos\varphi + \sin\varphi)\lambda_3\right).$$

3.2. $T_C(C \wedge T_C)$ -Smarandache Curves

Definition 3.2. Let S^2 be a unit sphere in E^3 and suppose that the unit speed regular curve $\alpha_C(s) = C(s)$ lying fully on S^2 . In this case, $T_C(C \wedge T_C)$ - Smarandache curve can be defined by

$$\psi(s^*) = \frac{1}{\sqrt{2}} (T_C + C \wedge T_C).$$
(3.10)

Now we can compute Sabban invariants of $T_C(C \wedge T_C)$ - Smarandache curves. Differentiating (3.10), we have

$$T_{\psi}\frac{ds^*}{ds} = \frac{1}{\sqrt{2}} \left((-\sin\varphi - \frac{\|W\|}{\varphi'}\cos\varphi)T + \frac{\|W\|}{\varphi'}N + (\frac{\|W\|}{\varphi'}\sin\varphi - \cos\varphi)B \right)$$

where

$$\frac{ds^*}{ds} = \sqrt{\frac{1+2\left(\frac{\|W\|}{\varphi'}\right)^2}{2}}.$$
(3.11)

In that case, the tangent vector of curve ψ is as follows

$$T_{\psi} = \frac{1}{\sqrt{1 + 2\left(\frac{\|W\|}{\varphi'}\right)^2}} \left(\left(-\sin\varphi - \frac{\|W\|}{\varphi'}\cos\varphi \right)T + \frac{\|W\|}{\varphi'}N + \left(\frac{\|W\|}{\varphi'}\sin\varphi - \cos\varphi \right)B \right)$$
(3.12)

Differentiating (3.12), it is obtained that

$$T'_{\psi} \frac{ds^{*}}{ds} = \frac{1}{\left(1 + 2\left(\frac{\|W\|}{\varphi'}\right)^{2}\right)^{\frac{3}{2}}} (\lambda_{1}T + \lambda_{2}N + \lambda_{3}B)$$
(3.13)

where

$$\begin{split} \lambda_1 &= -\varphi' \cos \varphi + \|W\| (\sin \varphi + 2\frac{\|W\|}{\varphi'} \cos \varphi - \frac{\kappa}{\varphi'} + 2\left(\frac{\|W\|}{\varphi'}\right)^2 \sin \varphi - 2\kappa \frac{\|W\|^2}{\varphi'^3}) - \\ \left(\frac{\|W\|}{\varphi'}\right)' (\cos \varphi - 2\frac{\|W\|}{\varphi'} \sin \varphi) \\ \lambda_2 &= \kappa (-\sin \varphi - \frac{\|W\|}{\varphi'} \cos \varphi + 2\left(\frac{\|W\|}{\varphi'}\right)^2 (-\sin \varphi - \frac{\|W\|}{\varphi'} \cos \varphi)) - \\ \tau (\frac{\|W\|}{\varphi'} (\sin \varphi - \cos \varphi) - 2\left(\frac{\|W\|}{\varphi'}\right)^3 (\sin \varphi - \cos \varphi)) + \left(\frac{\|W\|}{\varphi'}\right)' \\ \lambda_3 &= \varphi' \sin \varphi + \frac{\|W\|}{\varphi'} (\tau + \varphi' \cos \varphi + 2\tau \left(\frac{\|W\|}{\varphi'}\right)^2 + 2\left(\frac{\|W\|}{\varphi'}\right)^2 \varphi' \cos \varphi + 2\|W\| \sin \varphi) + \\ \left(\frac{\|W\|}{\varphi'}\right)' (\sin \varphi + 2\frac{\|W\|}{\varphi'} \cos \varphi). \end{split}$$

Substituting the equation (3.11) into equation (3.13), we get

$$T'_{\psi} = \frac{\sqrt{2}}{\left(1 + 2\left(\frac{\|W\|}{\varphi'}\right)^2\right)^2} (\lambda_1 T + \lambda_2 N + \lambda_3 B)$$
(3.14)

Using the equations (3.10) and (3.12), we easily find

$$(C \wedge T_C)_{\psi} = \frac{1}{\sqrt{2 + 4\left(\frac{\|W\|}{\varphi'}\right)^2}} \left(\left(2\frac{\|W\|}{\varphi'}\sin\varphi - \cos\varphi\right)T + (3.15) + N + \left(2\frac{\|W\|}{\varphi'}\cos\varphi + \sin\varphi\right)B \right)$$

So, the geodesic curvature of $\psi(s^*)$ is as follows

$$\kappa_g^{\psi} = \langle T'_{\psi}, (C \wedge T_C)_{\psi} \rangle$$
$$= \frac{1}{\left(1 + 2\left(\frac{\|W\|}{\varphi'}\right)^2\right)^{\frac{3}{2}}} \left((2\frac{\|W\|}{\varphi'} \sin \varphi - \cos \varphi) \lambda_1 + \lambda_2 + (2\frac{\|W\|}{\varphi'} \cos \varphi + \sin \varphi) \lambda_3 \right).$$

3.3. $CT_C(C \wedge T_C)$ -Smarandache Curves

Definition 3.3. Let S^2 be a unit sphere in E^3 and suppose that the unit speed regular curve $\alpha_C(s) = C(s)$ lying fully on S^2 . In this case, $CT_C(C \wedge T_C)$ - Smarandache curve can be defined by

$$\psi(s^*) = \frac{1}{\sqrt{3}} (C + T_C + C \wedge T_C).$$
(3.16)

Let us calculate Sabban invariants of $CT_C(C\wedge T_C)$ - Smar andache curves. Differentiating (3.16), we have

$$T_{\psi} \frac{ds^*}{ds} = \frac{1}{\sqrt{3}} \Big((\cos\varphi - \sin\varphi - \frac{\|W\|}{\varphi'} \cos\varphi)T + \frac{\|W\|}{\varphi'} N + (-\sin\varphi - \cos\varphi + \frac{\|W\|}{\varphi'} \sin\varphi)B \Big)$$

where

$$\frac{ds^*}{ds} = \sqrt{\frac{2(1 - \frac{\|W\|}{\varphi'} + \left(\frac{\|W\|}{\varphi'}\right)^2)}{3}}.$$
(3.17)

Thus, the tangent vector of curve ψ is

$$T_{\psi} = \frac{1}{\sqrt{2\left(1 - \frac{\|W\|}{\varphi'} + \left(\frac{\|W\|}{\varphi'}\right)^2\right)}} \left((\cos\varphi - \sin\varphi - \frac{\|W\|}{\varphi'}\cos\varphi)T \quad (3.18) + \frac{\|W\|}{\varphi'}N + (-\sin\varphi - \cos\varphi + \frac{\|W\|}{\varphi'}\sin\varphi)B \right)$$

Differentiating (3.18), it is obtained that

$$T'_{\psi} \frac{ds^{*}}{ds} = \frac{1}{2\sqrt{2}\left(1 - \frac{\|W\|}{\varphi'} + \left(\frac{\|W\|}{\varphi'}\right)^{2}\right)^{\frac{3}{2}}} (\lambda_{1}T + \lambda_{2}N + \lambda_{3}B)$$
(3.19)

where

$$\begin{split} \lambda_{1} &= \left(1 - \frac{\|W\|}{\varphi'} + \left(\frac{\|W\|}{\varphi'}\right)^{2}\right) \left(-2\varphi'(\sin\varphi + \cos\varphi) + 2\|W\|\sin\varphi - 2\kappa \frac{\|W\|}{\varphi'}\right) + \\ \frac{\|W\|}{\varphi'}(\cos\varphi - \sin\varphi) + 2\left(\frac{\|W\|}{\varphi'}\right)'(-\cos\varphi + \frac{\|W\|}{\varphi'}\sin\varphi) \\ \lambda_{2} &= \left(1 - \frac{\|W\|}{\varphi'} + \left(\frac{\|W\|}{\varphi'}\right)^{2}\right) \left(2\kappa(\cos\varphi - \sin\varphi - \frac{\|W\|}{\varphi'}\cos\varphi) + \\ 2\tau\left(\sin\varphi + \cos\varphi - \frac{\|W\|}{\varphi'}\cos\varphi\right)\right) + 2\left(\frac{\|W\|}{\varphi'}\right)'\left(1 - \frac{\|W\|}{\varphi'}\right) + \left(\frac{\|W\|}{\varphi'}\right)^{2} \\ \lambda_{3} &= \left(1 - \frac{\|W\|}{\varphi'} + \left(\frac{\|W\|}{\varphi'}\right)^{2}\right) \left(2\tau \frac{\|W\|}{\varphi'} + 2\varphi'(\sin\varphi - \cos\varphi) + 2\|W\|\cos\varphi\right) + \\ \left(\frac{\|W\|}{\varphi'}\right)^{2}\sin\varphi + 2\left(\frac{\|W\|}{\varphi'}\right)'(\sin\varphi + \frac{\|W\|}{\varphi'}\cos\varphi) - \frac{\|W\|}{\varphi'}(\sin\varphi + \cos\varphi). \\ \text{Substituting the equation (3.17) into equation (3.19) , we reach} \end{split}$$

$$T'_{\psi} = \frac{\sqrt{3}}{4\left(1 - \frac{\|W\|}{\varphi'} + \left(\frac{\|W\|}{\varphi'}\right)^2\right)^2} (\lambda_1 T + \lambda_2 N + \lambda_3 B).$$
(3.20)

Using the equations (3.16) and (3.18), we have

$$(C \wedge T_C)_{\psi} = \frac{1}{\sqrt{6}\sqrt{1 - \frac{\|W\|}{\varphi'} + \left(\frac{\|W\|}{\varphi'}\right)^2}} \left(\left(2\frac{\|W\|}{\varphi'}\sin\varphi - \frac{\|W\|}{\varphi'}\cos\varphi - (3.21)\right) - \cos\varphi T + \left(1 - \frac{\|W\|}{\varphi'}\right)N + \left(\sin\varphi + 2\frac{\|W\|}{\varphi'}\cos\varphi + \frac{\|W\|}{\varphi'}\sin\varphi B\right) \right)$$

From the equation (3.20) and (3.21), the geodesic curvature of $\psi(s^*)$ is

$$\kappa_g^{\psi} = \langle T_{\psi}', (C \wedge T_C)_{\psi} \rangle = \frac{1}{4\sqrt{2}\left(1 - \frac{\|W\|}{\varphi'} + \left(\frac{\|W\|}{\varphi'}\right)^2\right)^{\frac{3}{2}}} \left[\lambda_1 \left(2\frac{\|W\|}{\varphi'}\sin\varphi - \frac{\|W\|}{\varphi'}\cos\varphi - \cos\varphi\right) + \lambda_2 \left(1 - \frac{\|W\|}{\varphi'}\right) + \lambda_3 \left(\sin\varphi + 2\frac{\|W\|}{\varphi'}\cos\varphi + \frac{\|W\|}{\varphi'}\sin\varphi\right)\right].$$

3.4. Example

Let us consider the unit speed spherical curve:

$$\alpha(s) = \{\frac{9}{208}\sin 16s - \frac{1}{117}\sin 36s, -\frac{9}{208}\cos 16s + \frac{1}{117}\cos 36s, \frac{6}{65}\sin 10s\}.$$

It is rendered in Figure 1.

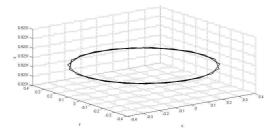


Figure 1: Fixed Pole curve (T)

In terms of definitions, we obtain Smarandache curves according to Sabban frame on $S^2,$ see Figures 2 - 4.

60

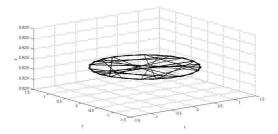


Figure 2: ${\cal CT}_{\cal C}$ - Smar
andache Curve

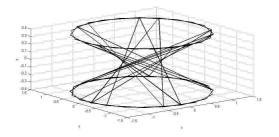


Figure 3: $T_C(C \wedge T_C)$ - Smar
andache Curve

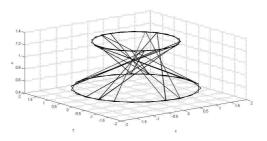


Figure 4: $CT_C(C \wedge T_C)$ - Smar
andache Curve

Süleyman Şenyurt and Abdussamet Çalışkan

References

- Ali A. T., Special Smarandache Curves in the Euclidean Space, International Journal of Mathematical Combinatorics, Vol.2, pp.30-36, 2010.
- Bektaş Ö. and Yüce S., Special Smarandache Curves According to Darboux Frame in Euclidean 3- Space, Romanian Journal of Mathematics and Computer Science, Vol.3, Issue 1, pp.48-59, 2013.
- Çalışkan A. and Şenyurt, S., Smarandache Curves In Terms of Sabban Frame of Spherical Indicatrix Curves, Gen. Math. Notes, in press, 2015.
- Çalışkan A. and Şenyurt, S., N^{*}C^{*} Smarandache Curves of Mannheim Curve Couple According to Frenet Frame, International Journal of Mathematical Combinatorics, Vol:1, pp. 13-15, 2015.
- Çetin M., Tunçer Y. and Karacan M. K., Smarandache Curves According to Bishop Frame in Euclidean 3- Space, Gen. Math. Notes, Vol. 20, pp.50-66, 2014.
- Do Carmo, M. P., Differential Geometry of Curves and Surfaces, Prentice Hall, Englewood Cliffs, NJ, 1976.
- 7. Hacısalihoğlu H.H., Differantial Geometry, Academic Press Inc. Ankara, 1994.
- 8. Koenderink J., Solid Shape, MIT Press, Cambridge, MA, 1990.
- 9. O'Neill B., Elemantary Differential Geometry, Academic Press Inc. New York, 1966.
- Senyurt S. and Sivas S., An Application of Smarandache Curve, University of Ordu journal of science and technology, Vol:3(1), pp.46-60, 2013.
- 11. Taşköprü K. and Tosun M., Smarandache Curves on $S^2,$ Boletim da Sociedade Paranaense de Matemtica 3 Srie. Vol. 32, no:1, pp.51-59, 2014.
- Turgut M. and Yılmaz S., Smarandache Curves in Minkowski Space-time, International J. Math. Combin., Vol.3, pp.51-55, 2008.

Süleyman Şenyurt (Corresponding author) Faculty of Arts and Sciences, Department of Mathematics, Ordu University, 52000, Ordu/Turkey E-mail address: senyurtsuleyman@hotmail.com

and

Abdussamet Çalişkan Faculty of Arts and Sciences, Department of Mathematics, Ordu University, 52000, Ordu/Turkey E-mail address: abdussamet65@gmail.com